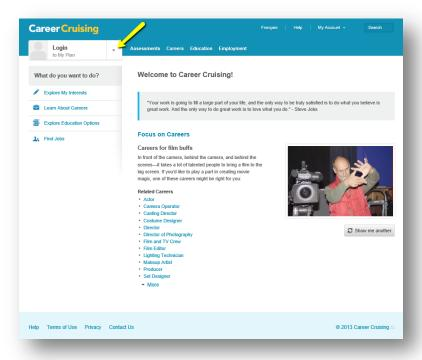
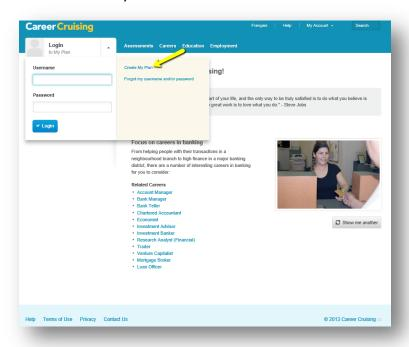
HOW TO SET-UP A MY PLAN ACCOUNT

In order to create a My Plan account, please follow the steps below:

- 1) Login with the generic site username and password
- 2) From the homepage, click on the triangle next to "Login to My Plan"



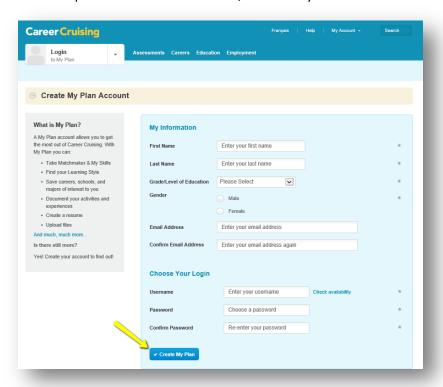
3) Click on "Create My Plan"



*NOTE: If you do not see the link to "Create My Plan" please contact your career advisor for assistance.



4) Fill in the required information and click, "Create My Plan"



- 5) **Note:** An email address is not required, but will allow you to retrieve your login, should it be forgotten.
- 6) Once your My Plan account is set-up, you can use the username and password you selected to login directly from the Career Cruising homepage, so you will only need to remember one login.

