# BC Diploma, Associate Degree, and Certificate Student Outcomes - Career Cruising Report

## Kwantlen Polytechnic University

This report shows data from the 2008, 2009, and 2010 BC Diploma, Associate Degree, and Certificate Student Outcomes Survey.

Program: Post-baccalaureate Diploma in Human Resources Management (Post-degree Diploma)

#### **Former Students**

35 students from the above program were asked to complete the survey

- 29% were male, and 71% were female
- the typical age was 30

22 students completed the survey

• 90% finished the program (not asked in 2010)\*

# **Employment**



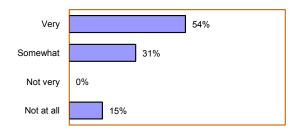


#### Of those employed:

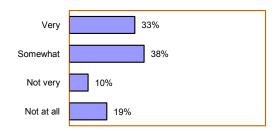
95% employed in a permanent job
71% employed in a job related to program
\* 38% had current job before/during studies
\$21 typical hourly wage of main job

Employed former students were asked:

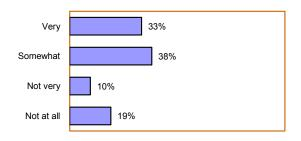
# How useful was your program in getting your job?



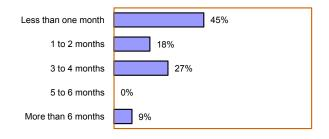
# How useful were the knowledge and skills you gained in your program in performing your job?



#### How related is your job to the program you took?



#### How long did it take you to find your program-related job?



NOTE:All percentages are rounded to whole numbers.

BC Stats Page 1

<sup>\*</sup> Means that fewer than ten students answered this question.

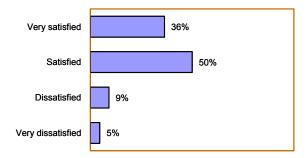
<sup>\*\*</sup> Means that results are not shown because not enough students answered this question.

<sup>&</sup>quot;n/a" means that there are no valid responses to the question.

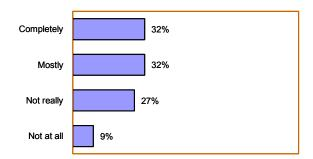
# BC Diploma, Associate Degree, and Certificate Student Outcomes - Career Cruising Report

#### Satisfaction

#### How satisfied are you with your education?

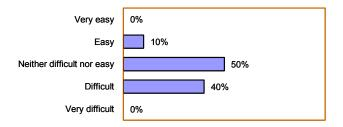


#### Was your main reason for enrolling met?



## **Difficulty**

How difficult was the program? (not asked in 2010)



# **Student Ratings**

Program:	Very Good or Good
Quality of instruction	73%
Amount of practical experience	50%
Textbooks and learning materials	64%
* Library materials	42%
* Quality of computers and software	35%
* Quality of other tools/equipment	38%
* Availability of instructors (not asked in 2010)	89%
<ul> <li>Helpfulness of instructors (not asked in 2010)</li> </ul>	70%
* Fair assessments (tests, papers) (not asked in 2010) Organization of program	89% 64%

Courses:	Very Good
	or Good
Being up to date	86%
Covering topics relevant to field	86%
Covering standards used	71%
* Synthesizing information (not asked in 2010)	80%
* Encouraging to think in new ways (not asked in 2010)	80%
* Opportunity for class discussion (not asked in 2010)	80%

## **About the Data in this Report**

The BC Diploma, Associate Degree, and Certificate Student Outcomes Survey (DACSO) is an annual province-wide survey conducted with funding from the Ministry of Advanced Education, and participating B.C. post-secondary institutions. Former students are contacted 9 to 20 months after completing all, or a significant portion, of their program of study and asked to evaluate their educational experience and to talk about their employment outcomes, further education, and personal development. BC Stats manages the data collection, under the authority of The Statistics Act.

For more information on BC student outcomes, please see <a href="http://outcomes.bcstats.gov.bc.ca">http://outcomes.bcstats.gov.bc.ca</a>.



<sup>\*</sup> Means that fewer than ten students answered this question.

NOTE: All percentages are rounded to whole numbers.

BC Stats Page 2

<sup>\*\*</sup> Means that results are not shown because not enough students answered this question.

<sup>&</sup>quot;n/a" means that there were no valid responses to the question.