

USER'S GUIDE

Table of Contents

INTRODUCTION	1
THE PURPOSE OF CAREER CRUISING	1
WHO CAN BENEFIT FROM CAREER CRUISING?	1
INDIVIDUAL CAREER GUIDANCE	2
GETTING STARTED	4
SYSTEM REQUIREMENTS	4
VIEWING SOUND AND VIDEO CLIPS	4
LINKS TO OTHER WEBSITES	4
ACCESSING THE CAREER CRUISING WEBSITE	5
CAREER CRUISING FEATURES	6
OVERVIEW	6
EXPLORE ASSESSMENTS	8
CAREER MATCHMAKER	9
MULTIPLE MATCHMAKER RESULTS	11
MY SKILLS	
ABILITY PROFILER	13
LEARNING STYLES INVENTORY	14
EXPLORE CAREERS	15
KEYWORD SEARCH	17
SEARCH BY INDEX	17
SEARCH BY SCHOOL SUBJECT	17
16 CAREER CLUSTERS / SEARCH BY CLUSTER	17
CAREER SELECTOR	
MILITARY CAREERS	19
SEARCH BY INDUSTRY	19
OCCUPATION PROFILES	21
ABOUT THE OCCUPATION PROFILES	21
SAVING AND PRINTING OCCUPATION PROFILES	23
EXPLORE EDUCATION	24
SEARCH FOR SCHOOLS	25



Table of Contents

SEARCH FOR MAJORS	25
COMPARE SCHOOLS	26
SCHOOL SELECTOR	27
PLANNING TIMELINE	28
EXPLORE FINANCIAL AID	28
SEARCH FOR FINANCIAL AID	29
FINANCIAL AID SELECTOR	
FEDERAL FINANCIAL AID	
EMPLOYMENT	
EMPLOYMENT GUIDE	31
JOB SEARCH	32
MY PLAN	34
MY PLAN	
	34
CREATING AN ACCOUNT	
CREATING AN ACCOUNT	
CREATING AN ACCOUNT ACCESSING MY PLAN MY PLAN PRIVACY	
CREATING AN ACCOUNT ACCESSING MY PLAN MY PLAN PRIVACY MY PLAN FEATURES	
CREATING AN ACCOUNT ACCESSING MY PLAN MY PLAN PRIVACY MY PLAN FEATURES REFLECT & CONFIRM	
CREATING AN ACCOUNT ACCESSING MY PLAN MY PLAN PRIVACY MY PLAN FEATURES REFLECT & CONFIRM SHARE MY PLAN	
CREATING AN ACCOUNT ACCESSING MY PLAN MY PLAN PRIVACY MY PLAN FEATURES REFLECT & CONFIRM SHARE MY PLAN PRINT MY PLAN	



Introduction

THE PURPOSE OF CAREER CRUISING

Career Cruising has been developed with one goal in mind: making a comprehensive career guide that people will truly enjoy using.

While in school, we noticed a common problem among our peers—few of us knew what to do with our lives after graduation. Our understanding of our career options was very limited and often based more on inaccurate stereotypes than the reality of the working world.

To address these problems, we set out to create a career guidance resource that would have appealed to us when we were in school. Our aim with the initial version of Career Cruising was to develop a userfriendly program that combined comprehensive career information with the personal perspective provided by multimedia interviews with people in every occupation.

Over the years, we have responded to the needs of Career Cruising users by adding a number of additional features: first-class assessments, a comprehensive post-secondary schools database, financial aid information, a portfolio tool, employment resources, helpful administrative features, and much more.

The ongoing development of Career Cruising is a labor of love for all of our staff. It is our hope that Career Cruising will engage and inspire all of our users to achieve their full potential in school, career, and life.

WHO CAN BENEFIT FROM CAREER CRUISING?

Career Cruising is suitable for people from 6th grade to adulthood. It is a user-friendly program and requires no special training or expertise. Career Cruising is particularly useful for:

- **middle school students** starting to learn about various career choices and the relationship between their schoolwork and the working world
- secondary school students in the 9th and 10th grades investigating occupations and planning for the future
- secondary school students in the 11th and 12th grades making decisions about training, postsecondary study, and work
- college and university students learning about careers related to their field of study
- unemployed adults and young people evaluating their options and beginning a work search
- employed adults considering a career change



Introduction

INDIVIDUAL CAREER GUIDANCE

Career Cruising is designed for individual, self-directed use. The user-friendly interface helps users satisfy five key career guidance needs: self-assessment, career exploration, post-secondary education planning, work search, and portfolio development.

Each of these sections can be used on its own. For instance, someone interested in exploring careers could spend days learning about different careers and viewing the multimedia interviews with people in those careers.

However, the sections can also be used in combination. You can learn more about your personal interests and find related careers and information about required training; you can explore occupations that interest you and search for related jobs; you can explore schools in your state and find financial aid programs you qualify for; or you can use any other combination of the features and tools available in Career Cruising to help you develop a clear plan for your future.

We encourage you to go through at least the following steps:

Step 1: Create a Personal Plan

The My Plan tool can be used throughout the career exploration and planning process. When using any component of Career Cruising or participating in any other career development activities, you can save your work and document your activities in your Plan. Developing a Plan allows you to continually build on your previous career exploration work. Also, you will be creating a document that can be used to present yourself to prospective employers, post-secondary school admissions staff, and others.

Step 2: Self-Assessment

Once you have created your Plan, start off with the Career Matchmaker assessment. Matchmaker helps you discover your work interests and provides you with a list of suggested careers.

Step 3: Explore Careers

Click on one of the suggested careers to go to its summary page where you will find key information about the career, including core tasks, earnings, and education and training requirements. If the career interests you, explore each section of the occupation profile in depth and view multimedia interviews with real people in the occupation.

Step 4: Plan Education and Training

The Explore Education section provides information on where to get the required education and training. For instance, if you are interested in becoming a graphic designer, you can use the Search For Majors feature to find colleges offering programs in graphic design. You can also go directly to those



school profiles by using the Related College Programs links in the Education section of the graphic designer occupation profile.

This User's Guide describes the features and functions of Career Cruising's career exploration and planning tools. For additional information, feature guides, training and more, please visit Help Scout at <u>help.careercruising.com</u>.

We hope you enjoy exploring the program! If you have any questions, comments, or suggestions for our team, please don't hesitate to contact us at support@xello.world.



Getting Started

SYSTEM REQUIREMENTS

Career Cruising is an entirely web-based system, which supports a variety of browsers:

Windows Browsers

- Internet Explorer 8 and higher
- Firefox 9 and higher
- Chrome 18 and higher

Macintosh Browsers

- Safari 5 and higher
- Firefox 9 and higher
- Chrome 18 and higher

Tablet Browsers

- Safari on iPad
- Default browser on Android

To ensure you are able to make use of all aspects of the Career Cruising website, the following web browser settings are required:

- JavaScript must be enabled
- Check for new versions of pages automatically
- First party cookies must be enabled

Some network settings can also affect the performance of the Career Cruising website. Where proxy servers are used, they should be set to **NOT** cache pages from <u>www.careercruising.com</u>. Also, network firewalls should include <u>www.careercruising.com</u> as a trusted site.

VIEWING SOUND AND VIDEO CLIPS

As long as you are using one of the supported browsers, no additional plugins are needed. A text transcription of the multimedia clips is also provided.

LINKS TO OTHER WEBSITES

Various sections of Career Cruising contain links to useful external websites that users may wish to visit for additional information. When you click on a web link, a new browser window will automatically open up, allowing you to do further research without leaving the Career Cruising website.

Career Cruising is not responsible for the content of external web links.

ACCESSING THE CAREER CRUISING WEBSITE

To log in to Career Cruising, go to <u>www.careercruising.com</u> and type in your personal My Plan username and password. Then click the **Log In** button. If you have forgotten your username or password, click on the **Forgot Password?** link on the login page, or contact your site administrator or school.

If you have not created a Plan, or if one has not been created for you by a teacher, counselor, or administrator, sign in using your site username and password, and register to create a Plan. If you are not able to create a My Plan account, contact your site administrator or school directly.

If you don't know your site username or password, contact us at 1-800-965-8541 or send us an email at support@xello.world.



OVERVIEW

Career Cruising has six main sections: **Explore Assessments**, **Explore Careers**, **Explore Education**, **Explore Financial Aid**, **Employment**, and the **My Plan** tool. Each of these sections can be accessed from Career Cruising's Main Page, or by clicking on the appropriate link in the menu bar that appears near the top of every page in the program.

Career Cruising	Español Heb My Account - 🗮 - Careers, schools and more Q				
Roshni My Plan	Assessments Careers Education Financial Aid Employment				
What do you want to do?	Welcome to Career Cruising, Roshni!				
🖍 Explore My Interests					
E Learn About Careers	My Progress 0 % 20 40 60 80 100 % 50%				
S Explore Education Options	Complete 50%				
Choose My Courses	▼ Incomplete 50%				
🛓 Find Jobs					
L Build My Resume					
Important Documents User Guide	The future belongs to those who believe in the beauty of their dreams.				
	Eleanor Roosevelt, Former U.S. First Lady				
Suggested Links • Occupational Outlook Handbook Focus on Careers					
Careers for people who like to draw It doesn't matter if you use pencils, paintbrushes or computer graphics software – what counts in these jobs is drawing accurately and well.					
	Related Careers Animator Cartographer Car				

Career Cruising Main Page

- Career Cruising Main Page Click the Career Cruising logo to return to the Main Page at any time.
- My Plan Open the My Plan menu to create, sign in to, or access sections of your Plan.
- **My Progress** Use the bar to track your progress towards My Plan completion at a glance. Click the dropdown arrows next to each section to see which areas you've completed, need to review, or have yet to complete.
- Assessments Learn more about yourself and your interests in this section. Access the Career Matchmaker, My Skills, Ability Profiler, and Learning Styles Inventory assessments. (Note: You must be signed in to your Plan to take the assessments.)



- **Careers** –Search hundreds of occupation profiles and learn more about what each career is like. You can also find career cluster information, industry data, military profiles, and the Career Selector in this section.
- Education Discover more about your post-secondary education and training options here. Access school profiles, the School Selector, the Compare Schools tool, and the College Planning timeline.
- **Financial Aid** Search private financial aid programs across the US for those that suit you. Use the Financial Aid Selector to find scholarships that you qualify for, or read more about Federal Financial Aid programs.
- **Employment** Prepare to join the workforce with information and advice to help you strengthen your job search and resume-building skills, and a Job Search tool to help you find employment.
- Inbox Read messages that teachers and counselors have sent to your Plan here. The number of unread messages is embedded in the Inbox icon.
- What Do You Want To Do? Menu Not sure what to do first? Use this menu to explore Career Cruising's many features and tools.
- Important Documents Files and documents that teachers and counselors have uploaded to your Plan are also available for viewing and downloading on the Main Page once you've logged in using your personal My Plan username and password.
- Suggested Links Links that teachers and counselors have added to the My Plan homepage can also be accessed from the Main Page once you've signed into your Plan.
- Focus on Careers A collection of links to occupation profiles that correspond to a particular interest, characteristic, activity, or field of work. Click the Show Me Another button to view more.
- **Español** Allows you to access the Spanish version of the program. This will not affect any data, notes, or messages you have entered, which will remain in their original language. Use this link to toggle between Spanish and English at any time.
- Help Takes you to the Help section, which contains a user's guide, prepared classroom activities, technical support information, and more. For additional information, feature guides, training and more, please visit Help Scout at <u>help.careercruising.com</u>.
- **My Account** Use this menu to edit your personal My Plan profile or to exit Career Cruising, which will end all of your current sessions.

Career Cruising's Explore Assessments section includes tools to help you understand your interests, skills, abilities, and learning preferences, and how they relate to career choices.

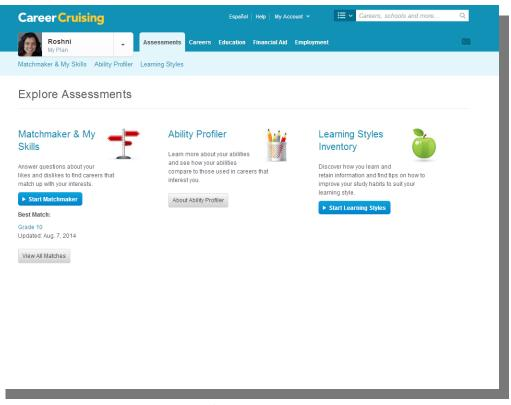
There are four assessments available:

Matchmaker – Answer questions about your likes and dislikes to find careers that match your interests.

My Skills – Rate your level of skill in 45 key areas to see how those skills match up with the careers that you are interested in. (*Note: You must complete at least the first 39 questions of Matchmaker in order to access the My Skills assessment.*)

Ability Profiler – Learn more about your abilities and aptitudes and how they relate to your career interests. (*Note: You must complete Matchmaker before taking the Ability Profiler.*)

Learning Styles Inventory – Discover how you learn and retain information best, and get tips on how to improve your study habits to suit your learning style.



Explore Assessments



Explore Assessments

MATCHMAKER

Matchmaker is a great starting point for people who want to find careers that suit their interests. Based on one of the most respected interest assessment tools in the world, Matchmaker is an interactive survey that matches occupations to your interests.

Matchmaker starts by asking 39 questions about your likes and dislikes. For each question, there are 5 responses to choose from: **Dislike Very Much**, **Dislike**, **Does Not Matter**, **Like**, or **Like Very Much**. Once you have completed the first stage of the survey, Matchmaker produces a list of 40 career suggestions. The occupations on the list are ranked according to how well they suit your identified interests.

(Note: This is just the first round of questions; we strongly recommend answering the additional questions. Please see the <u>Improve My Results</u> section below for more information.)

Career Cruising		Español Help My Account 👻	E ✓ Careers, schools and more Q
Roshni My Plan	Assessments Careers	Education Financial Aid Employr	nent 🔤
ly Plan Build My Resume	Share My Plan Print My Plan		
Matchmaker		My Progress	0 % 20 40 60 80 100 % 50%
rogress			28/39
łow would you like a care			
23 Helping othe Dislike very much	Dislike Does not matter	Like Like Very Much	More Info This means being able to make people feel at ease, listening to them and offering help and support. They may have personal problems, for example with maintaining relationships, or social problems such as poor living conditions. You might have to cope with emotional or embarrassing situations such as when people are angry or upset. You will need to be able to handle such situations without letting these emotions affect you.

Likes and Dislikes

In addition to exploring the list of suggested careers, there are a number of other options available on the career suggestions page:



- **Career Cluster Recommendations** Matchmaker also identifies career clusters or career pathways that match your interests. Select a cluster to filter your list of suggested careers by that cluster.
- Level of Education This feature allows you to specify the level of education and training you
 plan to complete, or have already completed, and have Matchmaker tailor the list of suggested
 careers to reflect your intended level of education. Select an option and click the Update My
 Results button so that only occupations that meet your selected education criteria will be
 displayed.

Career Cruising	Español Heb My Account + Gareers, schools and more Q
Roshni My Plan	Assessments Careers Education Financial Aid Employment
My Plan Build My Resume Share My Pl	an Print My Plan
Matchmaker & My Skill	S My Progress 0 % 20 40 60 80 100 % 33%
Career Cluster Recommendations	Your Results for: K Grade 11 Careers that suit your answers are listed below under Interest Rank. The best matches are at the top of the list. Click on a career to learn more about it and how it suits your answers. Matchmaker
All Clusters	Career Interest Rank 1. Marketing Specialist Marketing specialists develop plans and strategies to help companies improve the sales of their products or services.
Level of Education ? H High School 2-Year College or	Child and Youth Worker Child and youth workers provide support and guidance to children and teens with emotional, behavioral, and developmental problems. E-Business Consultant E-business consultants help companies develop, evaluate, and implement Internet technology to
C 2-tear College or Technical Training C U 4-Year College / University C Update My Results	-ousiness consultants help companies develop, evaluate, and implement internet technology to conduct business operations. - -
	5. Real Estate Agent Real estate agents help clients buy, sell, lease, or rent properties.
Improve My Results	6. Motivational Speaker

Matchmaker Results

Improve My Results – After answering the first 39 questions, you have the option of answering an additional 77 questions (for a total of 116 questions). The more questions you answer, the more effective Matchmaker is at suggesting careers that suit your interests. Click on the Answer More Questions button to continue with Matchmaker. You can also click on the Review My Answers button to view a list of your responses to all of the questions you have answered so far. You can make changes to any of your responses and then update your suggested careers list based on the new responses.

• Other Careers – If careers you are interested in do not appear on your list of suggestions, use this feature to find out why. Click the **Find Other Careers** button to search for a career and then view the Suitable For You? information to see which aspects of the career match your interests and which ones do not.

MULTIPLE MATCHMAKER RESULTS

Keeping multiple Matchmaker results allows you to see how your interests evolve over time and to reflect on how your changing interests influence your career suggestions. Before beginning a Matchmaker session, you will be prompted to label the session. All results are automatically saved in the **My Assessments** section of My Plan.

If you have completed multiple Matchmaker sessions, you can indicate which result set is your Best Match. Your most recent session defaults as your Best Match, but you can choose any session that best reflects your current career interests.

Ca	reer Cruising		Español He	lp My Account 🔫	E ✓ Careers, schools and m	iore Q
8	Roshni My Plan	Assessments C	Careers Education Fina	ancial Aid Employment		
My Pl	an Build My Resume Share My	Plan Print My Plar	1			
Мy	Plan			My Progress	20 40 60 80	100 % 33%
	My Assessments	Matchma	ker & My Skills			
	Matchmaker & My Skills	Click on a resu	It set label to load those res	sults into Career Matchmal	ker.	
	Ability Profiler	Your Saved	Matchmaker Results		+ Start Ne	w Matchmaker
	Learning Styles Other Assessments	Best Match	Matchmaker Label	🔊 🛛 Date Update	ed My Skills	
8	My Careers	\bigcirc	Grade 10	08/07/2014	4 Start Now	ê
1	My Education	۲	Grade 11	08/07/2014	4 Start Now	Û
	My Scholarships & Financial Aid	\bigcirc	Grade 12	08/07/2014	4 Start Now	Ô
	My Education Plan					
P •	My Goals & Plans	Showing Re	sults for: Grade 11	•		
Ľ	My Activities & Experiences			Matchmaker		
É	My Assignments & Activities	Career Intere	est Rank			
	My Journal	1. Tattoo A Tattoo a	rtist tists use electric machines	to create permanent tatto	os on clients' skin.	
77	My Advisement Log		dia Developer dia developers create oraph	ics, animation, and other e	elements of video games, websites,	

Matchmaker Best Match Display

Your Best Match results set is the set that is used in the printer-friendly report, and the one that others who have been invited to view your Plan will see when they look at your Plan. The Best Match results are also included in CAMS reports and used for reports-based messaging.

MY SKILLS

This section of Career Matchmaker helps you see how your skills match up with the careers that interest you. You must complete at least the first 39 questions of Matchmaker in order to access the My Skills assessment.

To complete the assessment, rate your skill level in the 45 skill set areas. For each skill, there are five options to choose from: I Am Highly Skilled, I Am Skilled, I Have Some Skill, I Don't Have This Skill, or I Can't Answer This.

Roshni Assessments Careers Education Financial Aid Employment Plan Buid My Resume Share My Plan Print My Plan Wy Progress 9 Skills My Progress 9 of 45 Rate your skill level at 9 Observing people Looking out for certain types of behavior or physical changes. Being able to recognize throm they happen and know what they mean. You may need to make a note of what you see, or take appropriate action.	areer Cruising	Español Help My Account 👻	E ✓ Careers, schools and more Q
y Skills My Progress 20 10 10 10 10 10 10 10 10 10 10 10 10 10		areers Education Financial Aid Employmen	nt 🖂
Progress 9 of 45 Rate your skill level at Observing people Looking out for certain types of behavior or physical changes. Being able to recognize these when they happen and know what they mean. You may need to make a note of what you see, or take appropriate action. I Am Skilled I Have Some Skill I Ion't Have This Skill I Ion't Have This Skill I Ion't Have This Skill I I Ion't Have This Skill I I Ion't Have This Skill I I I Ion't Have This Skill I I I I I I I I I I I I I I I I I I I	Plan Build My Resume Share My Plan Print My Plan		
Rate your skill level at IAm Highly Skilled Observing people IAm Skilled Looking out for certain types of behavior or physical changes. Being able to recognize these when they happen and know what they mean. You may need to make a note of what you see, or take appropriate action. IAm Skilled I Have Some Skill I Have Some Skill	/ Skills	My Progress	0 % 20 40 60 80 100 % 33%
Observing people Looking out for certain types of behavior or physical changes. Being able to recognize these when they happen and know what they mean. You may need to make a note of what you see, or take appropriate action. I Have Some Skill I Don't Have This Skill	Progress	9 of 4	45
Looking out for certain types of behavior or physical changes. Being able to recognize these when they happen and know what they mean. You may need to make a note of what you see, or take appropriate action.			I Am Highly Skilled
you see, or take appropriate action.		nges. Being able to recognize	I Am Skilled
		i may need to make a note of what	I Have Some Skill
C ICan't Answer This			I Don't Have This Skill
			I Can't Answer This

My Skills Assessment

After answering the questions, you will be presented with your original list of career suggestions. The order of the careers will not have changed; however, each career will now have a colored icon next to it that represents your skills score for that career. Click on a career from your list to view the Suitable For You? chart, which provides specific feedback on how your skills match up with the skills required for that career.

You can revisit and change your My Skills answers by clicking on the **Review My Answers** button in the **My Skills** section of the career suggestions page.

The results of the My Skills assessment can be used in 2 different ways:

- Younger students or individuals who have not had the opportunity to develop job-related skills may use their results to determine which areas they need to work on in order to prepare themselves for a particular career.
- Individuals planning to enter the workforce immediately can review their skills assessment results to help determine whether or not they are adequately prepared to pursue employment opportunities in a particular field.

Career Cruising	Español Help My Account - 🗧 - Careers, schools	and more Q
Roshni My Plan	Assessments Careers Education Financial Aid Employment	
y Plan Build My Resume Share My Pl	an Print My Plan	
latchmaker & My Skill	S My Progress 0 40 60	80 100 % 50%
Career Cluster Recommendations	Your Results for: ★ Grade 11 Careers that suit your answers are listed below under Interest Rank. The best matches are at the I career to learn more about it and how it suits your answers.	op of the list. Click on a
Corrections & Security	Matchmaker	My Skills
All Clusters	Career Interest Rank 1. Marketing Specialist Marketing specialists develop plans and strategies to help companies improve the sales of their products or services.	Score
Level of Education 🥑	 Child and Youth Worker Child and youth workers provide support and guidance to children and teens with emotional, behavioral, and developmental problems. 	В
2-Year College or Technical Training	3. E-Business Consultant E-business consultants help companies develop, evaluate, and implement Internet technology to conduct business operations.	В
U 4-Year College / University Update My Results	 Forensic Scientist Forensic scientists use science and technology to analyze, identify, and compare evidence from crime scenes. 	A
	5. Real Estate Agent Real estate agents help clients buy, sell, lease, or rent properties.	A
Improve My Results	6. Motivational Speaker	



ABILITY PROFILER

The Ability Profiler is designed to help you understand the relationship between your aptitudes and abilities and the careers that match your interests. The online assessment is composed of six timed sections that measure your ability in areas that are essential to success in most occupations: arithmetic reasoning, verbal ability, spatial ability, computation, clerical perception, and form perception.

In order to ensure that the Ability Profiler is completed under the proper conditions, those who are eligible to take the test must do so during one of the testing windows. Speak to your teacher or counselor for more information about taking the Ability Profiler assessment.

Ability Profiler results are integrated with your Matchmaker career suggestions.

Ca	reer Cruising	Español Help My Account 🔻	∷≣ ∽ Careers	, schools and m	pre Q	
25	Roshni My Plan	issessments Careers Education Financial Aid Employment				
My Pl	an Build My Resume Share My Pla	Print My Plan				
Мy	Plan	My Progress	20 40	60 80	100 % 33%	
	My Assessments	Matchmaker & My Skills				
	Matchmaker & My Skills	Click on a result set label to load those results into Career Matchmake	r.			
	Ability Profiler	Your Saved Matchmaker Results		+ Start Nev	v Matchmaker	
	Learning Styles Other Assessments	Best Match Matchmaker Label 🧳 Date Updated	м	ly Skills		
8	My Careers	Grade 11 (autumn) 08/06/2014		×		
শ্ব	My Education	Grade 12 (autumn) 08/06/2014		×	b	
۲	My Scholarships & Financial Aid					
	My Education Plan	Showing Results for: Grade 12 (autumn) •				
P	My Goals & Plans	Matchmaker Ability Profiler My Skills				
ß	My Activities & Experiences	Career Interest Rank	Close or Exceeds	Needs Improvement	Score	
	My Assignments & Activities My Journal My Advisement Log	 Construction Manager Construction managers plan and oversee the building of all kinds of structures, including skyscrapers, houses, roads, and bridges. 	2	4	A	
Ŧ	my Advisement Log	 Curator Curators manage collections of art and other objects, such as gems, insects, artifacts, and historic clothing. 	3	3	A	
		 Property Manager Property managers handle business matters involved in the operation of residential, commercial, or industrial properties. 	4	2	A	

Ability Profiler

LEARNING STYLES INVENTORY

The Learning Styles Inventory is intended to help you understand how you learn and retain information. The assessment consists of 20 questions. Based on your responses, the program will determine your learning style.

The Learning Style profile analyzes your preferences and tendencies according to three learning methods: visual, auditory, and tactile. You may be identified as having a primary, primary and secondary, dual, or mixed learning style. The Learning Style profile displays the distribution of your responses in chart and graph format, and provides feedback about what it means to be a visual, auditory, or tactile learner, including tips and techniques for studying and learning new information.

Explore Assessments

Career Cruising	Español Heb My Account - 🔚 - Careers, schools and more Q
Roshni My Plan	s Education Financial Aid Employment
My Plan Build My Resume Share My Plan Print My Plan	
Learning Styles	My Progress 0 % 20 40 80 80 100 % 50%
Progress	5/20
Select the answer that is the most like you	
 6 When concentrating on something, I a be distracted by movement or clutter around me be distracted by noise near me have difficulty sitting still 	am more likely to:

Learning Styles Inventory

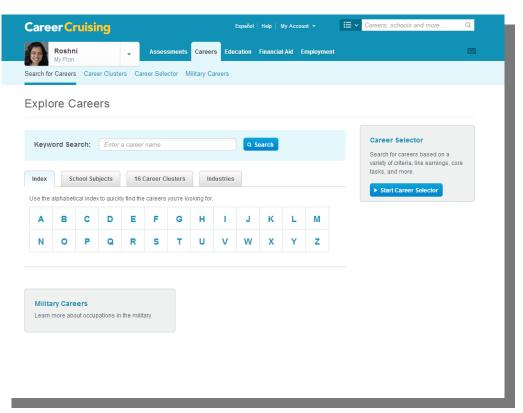
Explore Careers

The Explore Careers section contains hundreds of in-depth occupation profiles. Click on the **Careers** link in the menu bar to access this section at any time. You can search for careers in several different ways:

- Keyword Search Enter a career name for a keyword search.
- Index Look up occupations using the alphabetical index.
- School Subjects Select a subject and see related careers.
- **16 Career Clusters** Select a cluster to see which careers it includes. (*Note: Cluster search options vary depending on the primary cluster system in place at your site and whether or not a secondary cluster system is enabled.*)
- Industries Learn about key industry sectors and explore related occupations.
- Career Selector Use factors like education level, income, and working conditions to find suitable careers.



• Military Careers – Search for military careers by keyword, job family, or service branch.



Explore Careers





KEYWORD SEARCH

On the Explore Careers page, search the database for careers that interest you by typing in a career name for a keyword search. A list of occupation profiles that match your keyword search appears with a short description for each profile. Click on any of the career titles to view details about that occupation.

SEARCH BY INDEX

If you already know which career interests you, this is a quick and easy way to find the information you need. Click on the **Index** tab and use the alphabetical index to find the career. A list of occupation profiles appears in alphabetical order with a short description of each profile. Click on a career title to view details about that occupation.

SEARCH BY SCHOOL SUBJECT

If you aren't sure which career you'd like to pursue, but would like to learn about potential careers that are related to a school subject that interests you, click on the **School Subjects** tab and select one of the subjects. A list of related occupation profiles appears with a short description of each profile. Click on a career title to view details about that occupation. Use the menu on the left side of the results page to filter the list of careers by education level.

16 CAREER CLUSTERS / SEARCH BY CLUSTER

Career clusters are groups or families of occupations that share common characteristics such as knowledge requirements, skill sets, and/or goals. The **Search By Cluster** feature can help you focus your career goals. Click on **Career Clusters** and select the name of a cluster to learn more about it, and click on the **Related Careers** tab to see a list of occupation profiles that are in that cluster. Click on a career title to view details about that occupation. Check the highest level of education you plan on pursuing in the Level of Education box above the list of occupations to filter the list by education.

Cluster systems can be customized using the Career Advisor Management System (CAMS). At sites that have opted to have the national 16 Career Cluster system as one of their clustering systems, you can click on the **16 Career Clusters** tab on the Explore Careers page to learn more about each cluster. Each cluster profile contains a brief description, information on the career pathways related to that cluster, links to occupation profiles in Career Cruising related to that cluster, information on related college majors, and a 4-year sample high school program of study designed to help you prepare for post-secondary education in the cluster or pathway of your choice.

If the 16 Career Clusters are set as your site's primary cluster system, you can also access the cluster and pathway profiles by clicking on a cluster name near the top of the At A Glance landing page for each occupation profile. If the 16 Career Clusters are set as your site's secondary cluster system, you will only be able to access the cluster and pathway profiles from the cluster search page in Explore Careers.

CAREER SELECTOR

Career Selector lets you search for career possibilities using a combination of factors, including school subject, career cluster, type of education, core tasks, earnings, and working conditions.

Click on any of the search criteria listed in the left-hand menu of the Career Selector page to jump to specific criteria, or use the blue criteria links to advance through the tool sequentially. As you progress through the sections, the number of careers that match your criteria is displayed on the left side of the page. At any time, you can click the blue **View Results** button to see your current results.

Career Cruising	Español Heb My Account - Gareers, schools and more Q.					
Roshni My Plan	Assessments Careers Education Financial Aid Employment					
Search for Careers Career Clusters C	areer Selector Military Careers					
-						
Career Selector						
School Subjects	← Type of Education Earnings →					
 Career Clusters 						
 Type of Education 	Core Tasks					
 Core Tasks 	Choose the tasks you would like to do regularly at work.					
 Earnings 	Choose the tasks you would like to do regularly at work.					
Vorking Conditions	Analyzing Data, Programming or Doing Calculations					
	✓ Artistic Expression					
	Assisting Customers or the Public					
62 Matches	Building or Creating Things					
P View Results or Start Over	Caring for or Treating People					
	Communicating Information or Persuading People					
	Designing or Drawing					
	Doing Research					
	Fixing / Repairing Things					
	Identifying / Diagnosing Problems					
	Inspecting, Measuring or Monitoring					
	Keeping Accurate Records					
	Making Sure Things are Clean and/or Organized					
	Oneroting Hashings or Vehicles					

Career Selector

Using the tabs above the results list, you can also see close matches, review the search criteria that you've selected, and compare other occupations to your search criteria. You can revise sections of the Career Selector by returning to the specific criteria on the left-hand navigation menu. To start a new session and clear all previous search criteria, click on the **Start Over** button above the results list.

Career Selector results can also be saved to My Plan by clicking on the blue **Save To My Plan** button. Saved results appear in the **My Careers** section of My Plan.

Explore Careers

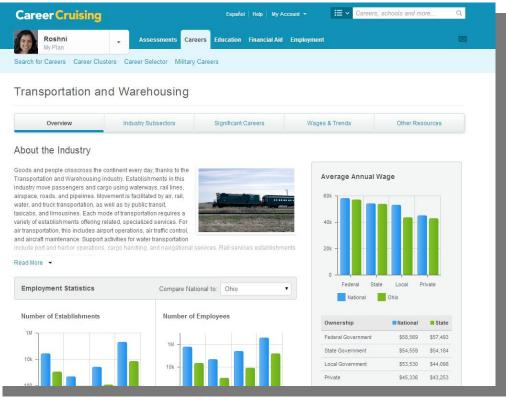
MILITARY CAREERS

If you are interested in a career with the Army, Air Force, Navy, Marine Corps, Coast Guard, or National Guard, you can find the information you need in Career Cruising's Military Careers section. Military careers are searchable by keyword, job family, or service branch. Each profile includes an overview of the job tasks and work environment, attributes and training requirements, a description of civilian career counterparts, a list of the military branches offering that occupation, and links to related profiles in Career Cruising. There are also links to related military profiles in the Related Careers section of some occupation profiles.

Save military profiles to My Plan by clicking the blue **Save To My Plan** button located on every military profile page. Saved careers can be found in the **My Careers** section of My Plan.

SEARCH BY INDUSTRY

Industries are a way of categorizing businesses and organizations that produce similar goods or services or use similar production processes. Industry-specific information can be used to target your career exploration to sectors based on current economic conditions and forecast trends.



Industry Profile



This section features 20 industry profiles, created to help you learn more about the world of work. Each profile contains an overview of the industry (including the estimated number of establishments and the size of the workforce), a description of industry subsectors, a list of the most represented occupations in the industry, links to related occupations in Career Cruising, national and state wage data and employment projections, and links to industry-specific resources.



ABOUT THE OCCUPATION PROFILES

Each comprehensive occupation profile contains the following information:

At A Glance – A snapshot of the occupation, containing a summary of key information about on-the-job activities, working conditions and employers, earnings, education and training requirements, and relevant skills and abilities. The section also includes earnings and education graphs, and photos depicting common tasks performed by people in the occupation. Some profiles also feature related videos.



Occupation Profile

Suitable For You? – If you have completed Matchmaker, you can use the **Suitable For You?** link to see how aspects of the occupation compare to your interests. If you have not completed Matchmaker, this option will not appear on the occupation profile pages.

Job Description – A detailed description of what people in the occupation do, including common tasks and duties, skills and technology used on the job, and other aspects of the career.

Working Conditions – Information on where people in the occupation work, typical hours, and other working conditions, such as potential safety issues.

Earnings – General information on how much people in the occupation can expect to earn, related benefits and expenses, and factors that influence salaries. Profiles matching national and state labor market data also contain charts displaying wage and outlook figures.

Education – Information on the education and training requirements for the occupation, including related college programs, a sample high school program of study, and other suggested qualifications.

Sample Career Path – Shows how job titles, responsibilities, requirements, and earnings change over time as individuals progress in the career.

Related Careers – Links to related occupation profiles in Career Cruising, military career profiles, career clusters, and top industries.

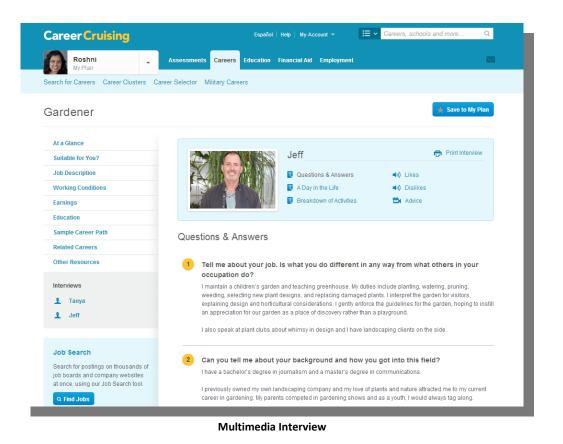
Other Resources – Links to other websites related to this career, such as government resources, professional associations, and other informational resources.

Multimedia Interviews – Interviews with two practitioners of each career can be accessed by clicking on the names in the Interviews menu located on the left side of each occupation profile screen.

Each interview has the same structure and includes:

- Questions & Answers View the interviewee's responses to important questions about his or her career.
- Likes and Dislikes Sound clips of each person describing what he or she likes and dislikes about the job.
- Advice A video clip of each person offering his or her advice to those interested in the career.
- A Day in the Life A 'diary' describing a sample workday.
- Breakdown of Activities A chart showing the number of hours spent on specific activities during a typical day.

Occupation Profiles



SAVING AND PRINTING OCCUPATION PROFILES

To save occupation profiles that interest you to your Plan, click on the blue **Save To My Plan** button in the top right corner of the profile. A prompt will confirm that you have saved the profile. Saved careers can be found in the **My Careers** section of My Plan.

When you visit an occupation profile that you have already saved to your Plan, the star in the **Save To My Plan** button will be highlighted to indicate that the profile has been saved. To remove the saved career from your Plan, you can click the **Save To My Plan** button again.

To print a copy of the occupation profile from your browser window, click on the **Printer Friendly** icon next to the **Save To My Plan** button.

Career Cruising

The Explore Education section includes information and tools to help you plan the education and training you will need to begin your career.

On the Explore Education screen, you can access the following features:

- Search for Schools & Majors Enter a school name for a keyword search or search by state to learn more about colleges that interest you. You can also search for majors or programs that interest you.
- Compare Schools Compare data and view school profiles side by side.
- School Selector Use factors like location, majors offered, and student services to find suitable undergraduate, graduate, or career and technical schools.
- Planning Timeline A step-by-step guide designed to help you plan and prepare for college.



Explore Education



SEARCH FOR SCHOOLS

Career Cruising's database of school information includes 2 and 4-year colleges, graduate institutions, and career and technical schools. On the Search For Schools page, search the database for schools that interest you by typing in a school name or city for a keyword search, or by selecting a state on a map of the country.

Click on any of the schools from the list of matches to view a detailed school profile. If there are a large number of schools on your list, you can filter the list using the **Filter By Institution Type** menu. Save school profiles to your Plan by clicking on the blue **Save To My Plan** button in the top right corner of every profile page. Saved schools can be found in the **My Education** section of My Plan.

areer Cruising	Esp	añol Help My Account 👻	E	l more Q
Roshni My Plan	Assessments Careers Education	on Financial Aid Employ	yment	
rch for Schools & Majors Compare	e Schools School Selector Planning	Timeline		
niversity of Nebrask	ka at Omaha			Save to My Plan
School Profile	School Information			
Admissions				
Academic Information	6001 Dodge Street Omaha, NE	Setting: Urban Phone Number: (40	02) 554-2200	
Expenses & Financial Aid	68182 View Map	Website: http://www		
Enrollment				
Facilities & Services	School Type	Academic Cale	ndar	
Student Life	University	Semesters		
Athletics	Public - State			
Majors Offered	Coeducational			
	Faculty Information		Admissions	
	Full-Time Faculty	505	Application Deadline:	August 1
	Part-Time Faculty	479	Number of Applicants	4,536
	Student to Faculty Ratio	17:1	Number of Acceptances	3,630
			View More	

SEARCH FOR MAJORS

School Profile

This feature allows you to find schools offering the academic or vocational training programs you are looking for. Search for majors by keyword or by choosing a program cluster. Searching by keyword works best if you know what major you are interested in, while the cluster search is usually better if you only have a general idea about the type of program you want.

Explore Education

The results list is organized so that you first see a list of in-state schools offering the program you selected. You can view out-of-state schools by clicking on the **Add/Edit States** button.

COMPARE SCHOOLS

The Compare Schools feature helps with the post-secondary school selection process by making it easy to compare the details of up to three schools at once.

On the Explore Education page, click on the type of school that interests you in the **Compare Schools** box on the right side of the page. Click on **Add School** to search for schools by keyword or by selecting a state from the map. Click the blue **Add** button next to the name of the school to include it in the comparison. Select the other school(s) for comparison.

In the Compare Undergraduate Schools tool, you can include schools you have saved to your Plan in the comparison. After clicking the **Add School** button on the Compare page, click the **My Saved Undergraduate Schools** button at the top of the window that opens.

After making your selections, you can view how the selected schools compare in terms of student population, admission requirements, cost, available majors, athletics, and a variety of other considerations.

areer Cruising	Español H	elp 📔 My Account 👻	i≣ ~ Ca	areers, schools and more	Q
Roshni - Ass My Plan	essments Careers Education Fir	nancial Aid Employment			
arch for Schools & Majors Compare Schools	School Selector Planning Timelin	le			
ompare Undergraduate	Schools				
Jump to: General Information Admissions	Estimated Expenses Student Life	Athletics Undergraduate	e Majors		
General Information	University of Southern (S)	San Francisco State University	۲	University of Arizona	8
ype & Location					
School Type	4-Year	4-Year		4-Year	
Public / Private	Private - Nonprofit	Public - State		Public - State	
ocation	Los Angeles, CA	San Francisco, CA		Tucson, AZ	
Setting	Urban	Urban		Urban	
Student Population					
Student Body	Coeducational	Coeducational		Coeducational	
otal Students	39,958	30,500		40,223	
otal Undergraduate Students	18,316	26,449		31,565	
aculty					
ull-Time Faculty	1,768	778			

Compare Schools



Explore Education

You can also access the Compare Schools feature from most undergraduate school profile pages. The **Compare Schools** icon is located beside the **Save To My Plan** button at the top of the school profile page. Select another school to compare with the school whose profile you are viewing.

Only schools offering the same type of programs (undergraduate, graduate, or career and technical) can be compared. The comparison reports include the same information found in our school profiles.

SCHOOL SELECTOR

If you are not sure where you want to go to school, you can use the School Selector to find schools that match your requirements and goals.

On the Explore Education page, click on the type of school that interests you in the **School Selector** box on the right side of the page. You can then narrow down your search by indicating your preferences for a variety of criteria, including location, tuition, and type of program, among others. (*Note: The criteria available to you depend on which School Selector option you choose.*) As you progress through the sections, the number of schools that match your criteria is displayed on the left side of the page. At any time, you can click the blue **View Results** button to see your current results.

Career Cruising	Español Help My Account + 🗧 Y Careers, so	chools and more Q
Roshni My Plan	Assessments Careers Education Financial Aid Employment	
Search for Schools & Majors Compare S	ichools School Selector Planning Timeline	
Undergraduate Schoo	I Selector	
✓ Type of School	🗲 Tuition	Athletics 🜩
 Location & Setting 		
 Admission Difficulty 	Enrollment	
 Special Program Options 	What size of school would you like to attend?	
 Tuition 	Small (0 - 999)	
 Enrollment 	Medium (1,000 - 4,999)	
 Athletics 	Large (5,000 - 9,999)	
 Majors Offered 	Very Large (10,000 +)	
Campus Life & Services	Does not matter	
128 Matches	Would you prefer a student population that is	
View Results or Start Over	Coeducational	
	All or mostly men	
	All or mostly women	
	✓ Does not matter	
	← Tuition	Athletics →

School Selector



When you have finished choosing your criteria, the School Selector will display a list of schools that match your preferences. Using the tabs above the results, you can also find a list of close matches, review the search criteria you've used, or compare other schools to your search criteria. To start a new session and to clear previous search criteria, click on the **Start Over** button. You can also revise sections of the School Selector by returning to the specific criteria on the left-hand navigation menu. School Selector results can also be saved to your Plan by clicking on the blue **Save To My Plan** button.

PLANNING TIMELINE

Adapted from the US Department of Education, the College Planning Timeline is designed to help you prepare for college. The timeline is organized by grade, so you have a chronological, step-by-step plan to help ease the transition from high school to college. The guide includes valuable information about high school course selection, grades, standardized test taking, and questions to ask teachers and counselors.

Even if you have already finished high school, you can benefit from the guide's information on researching colleges, financial aid, and assembling application packages. The timeline also provides tips for using Career Cruising's assessments, databases, and the My Plan tool to manage the college planning process.

Click on the **Learn More** button in the Planning Timeline section of the Explore Education page to access the college Planning Timeline. Use the blue links on the left side of the page to navigate the timeline by grade. A customizable printer-friendly version is available by clicking on the **Printer Friendly** icon.

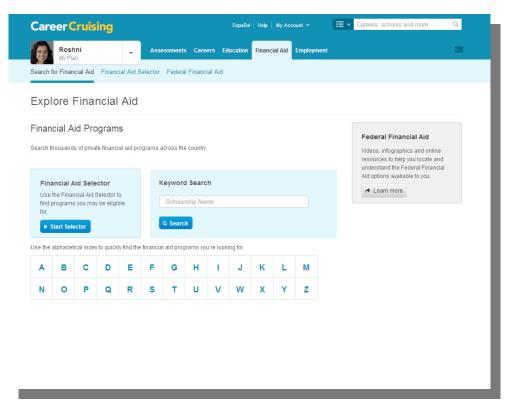


Career Cruising's financial aid database includes details on thousands of private scholarships, grants, awards, fellowships, and other assistance programs that can help students pay for their education. To learn more about financial aid options, click on **Financial Aid** in the menu bar near the top of the page.

SEARCH FOR FINANCIAL AID

To search for a specific scholarship or organization offering financial support, enter the name or other keywords in the search box and click **Search**. You can also find financial aid programs using the alphabetical index.

Click on the name of a scholarship from the list to learn more about the award, including donor, contact information, amount of the award, criteria, and application requirements and deadline. To save a scholarship to your Plan, click on the **Save To My Plan** button at the top of every profile page. Saved scholarships appear in the **My Scholarships & Financial Aid** section of My Plan.



Explore Financial Aid



Explore Financial Aid

FINANCIAL AID SELECTOR

The Financial Aid Selector helps you find private financial aid programs you may be eligible for based on your background, academic history, interests, talents, and other relevant factors.

On the Explore Financial Aid page, click on the **Start Selector** button in the **Financial Aid Selector** box. For the best results, make sure you answer all the questions. When you have finished, the Financial Aid Selector will display a list of scholarships that match your eligibility criteria. Click on the name of a scholarship to learn more about the award, including donor, contact information, amount of the award, criteria, and application requirements and deadline. To save a scholarship to your Plan, click the **Save To My Plan** button at the top of every scholarship profile page.

Career Cruising	Español Hep My Account + 📰 Y Careers, schools and more Q	
Roshni My Plan	Assessments Careers Education Financial Aid Employment	
Search for Financial Aid Financial Aid Se	lector Federal Financial Aid	
	_	
Financial Aid Selector		
 Personal Information 		
 Citizenship & Residence 	← Background College Information →	
Background	Academic History	
 Academic History 	Are you currently in high school?	
 College Information 	Yes	
 Interests & Talents 	No No	
 Military Service 		
Corporate & Volunteer Experience		
	What is your class rank?	
	Upper third (minimum 3.0 GPA)	
Please answer all questions. The more questions you answer, the	Upper half (minimum 2.5 GPA)	
more results you will get.	None of the above	
▶ View Results or Start Over		
	What year of college study will you be entering?	
	Freshman	
	Sophomore	
	Junior	

Financial Aid Selector

FEDERAL FINANCIAL AID

The Explore Financial Aid section also contains a link to information about federal financial aid programs. Adapted from US Department of Education resources, this guide provides helpful information about the value of going to college; completing the Free Application for Federal Student Aid (FAFSA); reducing college costs; and the types of aid administered by the federal government, such as grants, work-study programs, and loans.

Employment



The Employment section has three primary components: an Employment Guide, a Job Search tool, and the Resume Builder. These features help you take the information you've accumulated through selfassessment and career and education exploration and apply it in practical and meaningful ways to the work search process. For more information about the Resume Builder, please see the <u>Resume Builder</u> section of this guide.

(Note: These tools may not be available at your site. Access to the Employment Guide can be activated and deactivated through the Career Advisor Management System (CAMS). Additionally, the Job Search tool is only active by default for libraries, career centers, colleges, and adult education centers. High schools can choose to activate this feature in CAMS, but it cannot be activated for middle school or elementary school users.)

Career Cruising	Español Help My Account 👻 🛛 🗮 🛩 Careers, schools and more	Q
Roshni My Plan	Assessments Careers Education Financial Aid Employment	
Employment Guide Job Search	Resume Builder	
Employment		
Employment Guide Learn how to conduct an effective work search and read our advice for your first days on the job. Learn more Unor to a section: Nork Search Resumes Letter Writing Interview Skills Job Offers On the Job	<image/> <image/> <image/> <image/> <image/> <image/> <image/> <image/> <text><text><text><text><text><text><text><text></text></text></text></text></text></text></text></text>	
	Employment Homepage	

Employment nor

EMPLOYMENT GUIDE

The Employment Guide provides you with valuable advice for all stages of the job search process, including developing a job search plan, networking, writing resumes and cover letters, preparing for interviews, and adjusting to your new job. You'll also find sample documents, such as resumes, and worksheets to help you manage your contacts and evaluate your interviewing skills.



Employment

To access the Employment Guide, click on **Employment** in the top menu bar, then click the **Learn More** button in the Employment Guide section, or jump straight to a section in the guide using the blue section links.

Use the blue links on the left side of the page to navigate to different sections of the guide.

To print a copy of the Employment Guide, click the **Printer Friendly** icon and select the sections of the Guide that you would like to include in your printout.

areer Cruising		
Roshni My Plan	Assessments Careers Education Financial Aid Employment	
bloyment Guide Job Search Res	ume Builder	
		Ð
nployment Guide		
Introduction	Interview Preparation	
Work Search	← First Impressions	Interview Questions →
Resumes		
Letter Writing	Know Yourself	
Interview Skills		
Purpose of an Interview	To impress an employer, you should be well prepared and understand the demonstrate effectively your suitability for the position and your value to the	
First Impressions	your portfolio, cover letter, and resume. Be prepared to give examples to su addition to determining your level of proficiency, some interviewers want to	-
Interview Preparation	related to their position(s) (for example, interpersonal and work skills, moti	
Interview Questions	mistakes and what lessons you learned from them. Know the Company/Organization	
Tricky Situations	Know the Company/Organization	
Your Rights	You must be familiar with the position and the organization so that you can Refer to the research notes you made as you reviewed print and online ma	
Communication Skills	and prepared your resume and cover letter.	
Questions You Can Ask	A commonly asked interview question is: "What do you know about our con question effectively, employers will see this as a sign of disinterest.	mpany?" If you are unable to answer this
Types of Interviews		
Interviewing Approaches	← First Impressions	Interview Questions 🔶
Ending the Interview		
Ending the Interview		
Interview Evaluation		

JOB SEARCH

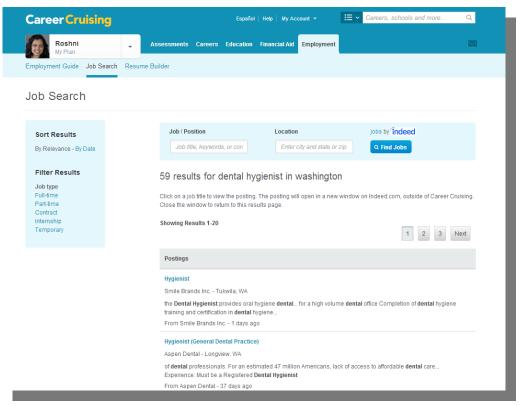
The Job Search tool incorporates content from Indeed.Com, a job search engine that allows users to access job postings on company career sites and online job boards. If it is enabled at your site, you can access the Job Search tool through the Employment section or through the occupation profiles.

From the Employment homepage, you can do a basic search for jobs by location and job title, keyword, or company name. Once you have entered your search criteria, click the **Find Jobs** button.

To perform an Advanced search, click the **Advanced Search** link under the **More Options** heading on the Employment homepage. With the advanced search, you can focus your results by selecting very specific search criteria.



Employment



Job Search Results

On the Job Search Results page, click on a job title to view the posting. Postings open in a new window on Indeed.Com. Use the criteria on the left side of the page to sort your results by relevance or date, or to further filter your results.

If you are signed in to My Plan, you can also search for job postings using keywords for occupations that you have saved to your Plan. On the Employment homepage, click on the **Keywords For My Saved Careers** link under the **More Options** heading. A list of suggested keywords associated with your saved careers will appear. Enter the suggested keywords in the search field, and click **Find Jobs**.

If you are having problems finding job postings, click on the **Job Search Help** link on the Employment homepage for tips on improving search results and answers to common questions about searches.

You can also search for job postings by clicking on the **Find Jobs** button in the menu on the left side of each occupation profile page. On the Job Search page, select a job title related to the career you were just viewing from the suggested keywords dropdown menu (or fill in your own using the **Enter Your Own** link), and enter a location. Click the **Find Jobs** button to see the results.

(Note: Career Cruising does not screen the postings found on Indeed.Com.)

33

With Career Cruising's My Plan tool, you can create your own online portfolio to keep track of your career development activities and develop a career plan. The My Plan tool also contains a Resume Builder that allows you to produce a customized resume using the information you have stored in My Plan as well as any additional information you choose to add.

CREATING AN ACCOUNT

To create your own My Plan account, open the **My Plan Login** menu in the top left corner of the main page, and click on **Create My Plan**. Fill in the required information on the form that appears and click **Create My Plan**.

(Note: The Create My Plan option may not be available to all users. Depending on the portfolio implementation plan in place at your site, turning the Create My Plan feature off may be recommended to ensure that each user has only one personal Plan.)

ACCESSING MY PLAN

To access your Plan, log in to Career Cruising with your personal My Plan username and password, and use the My Plan menu to navigate to the different sections of the Plan.

If you log in to Career Cruising using your site's login information (your school username and password, for example), enter your personal My Plan username and password in the spaces provided in the **My Plan Login** menu. You can also log in to your Plan when prompted to before completing any of the assessments or saving any of the career or school profiles to your Plan.

MY PLAN PRIVACY

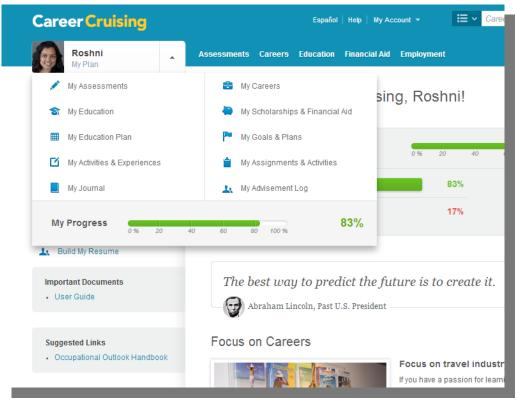
All the information that you store in your Plan is kept confidential and secure. The only people who can view your Plan are you, your authorized teacher or career advisor, and your parents or guardians.

The first time you log in to your Plan, you will be asked to agree to the Portfolio End User License Agreement. If you would like to review the license agreement or Career Cruising's privacy policy, click on the **Terms of Use** or **Privacy** links in the page footer.

MY PLAN FEATURES

The My Plan tool is organized into a number of different sections. Each of these sections is described briefly on the following page. It is important to note that most of the sections in the Plan can be enabled and disabled by administrators using the Career Advisor Management System (CAMS), so it is possible that some users may not have access to all of these features.

Career Cruising



My Plan menu

My Progress – The My Progress bar tracks the progress you have made towards fulfilling the completion requirements put in place at your school. Click on the **View Details** link to see exactly which required My Plan development tasks you have completed and which tasks you have yet to complete.

Matchmaker & My Skills (My Assessments) – The Matchmaker & My Skills subsection is the place where your Matchmaker and My Skills assessment results are saved.

To change your Best Match, select the name of the session you'd like to designate as your new Best Match. To review or make changes to your answers for a specific Matchmaker session, click on the appropriate result set label to load the career suggestions for that session.

If you have completed Matchmaker, but not My Skills for your current Best Match, you can complete the assessment by clicking on the **Start Now** link. If you have completed both Matchmaker and My Skills, you can link to your integrated results.

Ability Profiler (My Assessments) – If you have completed the Ability Profiler assessment, your test details are recorded in this section. You can also link to your Ability profile, Matchmaker and Ability Profiler career suggestions, and a printer-friendly report of your Ability profile. If you have not completed the Ability Profiler assessment, speak to your teacher or counselor for more information about taking the test.

Learning Styles (My Assessments) – This section allows you to store the results from the Career Cruising Learning Styles Inventory. If you have not yet completed the assessment, click on the **Start Learning Styles** button to access the test. If you have taken the assessment, you will see a summary of your learning style profile.

Other Assessments (My Assessments) – The Other Assessments section provides templates for you to save your results from common career assessments and standardized tests that you complete outside of Career Cruising.

Car	eer Crui	ising				Español	Help MyAc	count 👻	≣ ~	Careers, schools and mo	ore Q
60	Roshni My Plan		• A	ssessments	Careers	Education	Financial Aid	Employment			
/ly Plar	n Build My R	lesume S	hare My Plan	Print My PI	an						
	Jy Assessment	Ohio Edit Profil	est High Sc		Assessi	ments		My Progress	5	1 1 1 1 Y	83%
	Ay Careers Ay Education Ay Scholarships Ay Education Pi- Ay Goals & Plan Ay Activities & Ei- Ay Assignments Ay Aovinal Ay Advisement L	an 15 xperiences 5 & Activities		Matchmak Answer ques and dislikes match up wit Grade 11 Updated: Aug Grade 10 Updated: Aug Career Mat	stions about to find care h your inter g. 7, 2014 g. 7, 2014	Skills t your likes ers that	and see hov	about your abiliti v your abilities those used in ca you.		Learning Styles Inv Learn more about your a and see how your abilitie compare to those used of that interest you. You are an Auditory-Tac Learner! Visual Learning Auditory Learning Tactile Learning View My Profile	bilities es n careers ttile 20%
<u>i</u> , '	ny Advisement L	og		My S Chemical En Communical Respiratory 1 Veterinarian View More My A Activ Career Fair F Feb. 14, 201 View More	Igineering T Itions Speci Therapist Assignn vities Research	alist	Western Mic University of Michigan Sta View All Sc We wall Sc My Journal a your career of	ate University chools Journal and education pl ivre pour devenir 3	ect on ans.	My Saved M Physics, General Astrophysics American/United States Studies/Civilization View All Majors	Najors

My Plan Homepage



My Plan

My Saved Careers (My Careers) – This section includes a list of all the careers you have saved to your Plan while using the features in the Explore Careers section. You can maintain notes for all saved careers on an ongoing basis. My Saved Careers also includes a section for saved military careers.

My Saved Clusters (My Careers) – On the My Saved Clusters page, you can indicate which career clusters you are interested in and enter comments about any of the clusters. Click on a cluster title to view a list of occupation profiles that belong in that cluster. You can also review cluster matches recommended for you by Career Matchmaker. Click on the suggested cluster to see which careers from your Matchmaker suggestions list are included in that cluster.

Career Selector Results (My Careers) – This is where your saved Career Selector work is stored. You can return to your most recent saved session to review or change the criteria you have selected in order to help you explore occupations that suit your preferences.

My Saved Schools (My Education) – The My Saved Schools section includes a list of all the schools you have saved to your Plan while using the features in the Explore Education section. You can maintain notes for all saved schools on an ongoing basis.

My Saved Majors (My Education) – In this section you will find the academic or vocational training programs that you have saved to your Plan. If you haven't saved any majors to your Plan, you can link to the Explore Education section to look for suitable programs. You can also search for majors related to careers you have saved to your Plan.

School Selector Results (My Education) – This is where your saved School Selector work is stored. You can return to saved sessions to review or change the criteria you have selected, or you can access other School Selectors that can help you find the college, technical school, or graduate school that is right for you.

Education History (My Education) – Record your educational experiences in this section of your Plan. You can include schools attended, grade level completed, degrees awarded, dates attended, and any other information you think is important.

My Saved Scholarships (My Scholarships & Financial Aid) – In this section you will find the scholarships and other financial aid programs that you have saved to your Plan. Click on the name of a scholarship to view details about that award. If you have not saved any scholarships to your Plan, you can link to the Explore Financial Aid section to research financial aid programs for which you might qualify.

Financial Aid Selector Results (My Scholarships & Financial Aid) – The Financial Aid Selector can help you find scholarships and other financial aid programs you may qualify for. Saved results from previous sessions are stored here.

My Education Plan – You can use the Education Plan section to create a personalized 4-year high school course plan. To add a course to your plan, enter the course name, number of credits, course length, and indicate whether or not the course is required. Site administrators can simplify the process by pre-



entering course information through the Career Advisor Management System (CAMS). As you complete courses, enter your final grades. You may view your entire course plan and print it at any time.

Career & Life Goals (My Goals & Plans) – The Career & Life Goals page provides you with two large freetext fields: one for maintaining a list of your short-term goals and one for maintaining a list of your longterm goals.

Post-Secondary Plan (My Goals & Plans) – The Post-Secondary Plan helps you organize your career and education plans. This page includes three subsections: Career Goals, Educational Goals, and Financial Plans. The Career Goals section includes space for you to indicate your top two preferred clusters and top three careers of interest. The Educational Goals section includes a place for you to record the type of post-secondary education and training you plan to complete and record the three schools you are most interested in attending. In the Financial Plans section, you can check off the sources of funding you intend to use to pay for your education.

Career Planning Activities (My Goals & Plans) – The Career Planning Activities section allows you to document all of your career planning activities (field trips, career fairs, job shadowing, etc.). For each activity, you can record a description, the dates the activity took place, and the name of the event or organization (if relevant). You can also attach any files related to the event.

Extracurricular Activities (My Activities & Experiences) – This page allows you to keep track of your extracurricular activities. You may select from a list of extracurricular activities, or add your own. For each activity selected or entered, you can record the time period of your involvement and a description of the activity. You may also attach related files to each activity.

Hobbies & Interests (My Activities & Experiences) – In this section, you can maintain a list of all your hobbies and interests. You may select from a list of hobbies and interests, or add your own. You can also enter notes for each activity and hobby selected or entered, as well as attach related files.

Skills & Abilities (My Activities & Experiences) – In the Skills & Abilities section, you can select and enter all of your skills and abilities in three areas: attributes, computer skills, and language skills. You can also maintain notes for all of your skills and abilities, as well as attach related files.

Awards & Certificates (My Activities & Experiences) – The Awards & Certificates section allows you to keep track of any awards and recognition you receive. For each award or certificate entered, record the name of the award or certificate, the completion/awarded date, and a description. You can also attach related files to each award and certificate.

Volunteer Experience (My Activities & Experiences) – In the Volunteer Experience section, you can keep track of any volunteering you do. For each volunteer position held, record the following: position title, name of volunteer organization, location of the organization, start and end date, number of hours volunteered, description of the work, and the name of a reference or supervisor. You can attach related files to each volunteer position recorded.

Work Experience (My Activities & Experiences) – The Work Experience section is where you can maintain a detailed employment history. For each job you have held, record the following: job title, name of employer, location of employer, start and end date, description of the work, and the name of a company reference or supervisor. You may also attach related files to each job recorded.

My Assignments & Activities – In this section, you can view the activities that advisors have assigned to you. Click on an assignment name to view details about the activity and to upload related documents from your computer or from the My Files section of your Plan.

My Journal – The My Journal feature allows you to keep a log of your thoughts about your career and educational goals. This space can be used to describe your interests, plans, achievements, and aspirations, and to reflect on what you need to do to get where you want to go.

My Advisement Log – Advisors and counselors can create an Advisement Log for each student to track his or her advisement program over time. You can view your assigned advisors and advisement activities in this section, but you cannot add or edit entries.

Suggested Links – The Suggested Links section includes helpful websites that have been inserted into your Plan by teachers, counselors, and career advisors using the Career Advisor Management System (CAMS).

Important Documents – The Important Documents section includes documents and forms that have been inserted into your Plan by teachers, counselors, and career advisors using the Career Advisor Management System (CAMS).

My Links – Add websites that you feel may be helpful for future career exploration and My Plan development work to the My Links section by clicking the **Add** button and entering the website name and URL.

My Files – Any electronic files (essays, scanned artwork, letters of reference, photographs, etc.) that you would like to store within your Plan can be uploaded, viewed, and managed through the My Files section. Files uploaded to specific sections of your Plan (work experiences, volunteer experiences, etc.) will also appear in the My Files section.

REFLECT & CONFIRM

The Reflect & Confirm feature ensures that you continue to maintain and update your Plan each year. If this feature is activated at your site, you must review and revise the required sections of your Plan each year to achieve full completion status.

The Reflect & Confirm Box is located above the main content in each required section of the Plan. When you have completed the necessary information in each section, such as saving careers or recording



extracurricular activities, select the checkbox beside the "I have reflected on this section of My Plan and have confirmed that it is up to date" statement in the Reflect & Confirm box. SHARE MY PLAN

✓ My Assessments Matchmaker & My Skills Matchmaker & My Skills Click on a result set label to load those results into Career Matchmaker. Ability Profiler Learning Styles Other Assessments Click on a result set label to load those results into Career Matchmaker. Image: My Careers You need to reflect and confirm to complete this section of My Plan. ✓ My Education Image: Imag	Car	reer Cruising		Español Help My Aco	count 👻	E ➤ Careers, schools and m	iore Q
My Plan My Assessments Matchmaker & My Skills Matchmaker & My Skills Matchmaker & My Skills Click on a result set label to load those results into Career Matchmaker. Ability Profiler Learning Styles Other Assessments My Careers You read to reflect and confirm to complete this section of My Plan. Image: Ny Careers My Education My Education Plan My Careator Plan My Assignments & Activities Showing Results for: Grade 11 Oth Assignments & Activities	100		Assessments Careers E	Education Financial Aid	Employment		M
✓ My Assessments Matchmaker & My Skills Matchmaker & My Skills Click on a result set label to load those results into Career Matchmaker. Ability Profiler Learning Styles Other Assessments Click on a result set label to load those results into Career Matchmaker. Image: My Careers You need to reflect and confirm to complete this section of My Plan. ✓ My Education Image: Imag	/ly Pla	an Build My Resume Share My Pla	n Print My Plan				
Matchmaker & My Skills Ability Profiler Learning Styles Other Assessments Other Assessments My Careers My Education My Scholarships & Financial Aid My Coals & Plans Image: My Assignments & Activities Showing Results for: Grade 11 OB/07/2014 My Assignments & Activities	Мy	Plan		My P	rogress 0%	20 40 60 80	100 % 50%
Ability Profiler Learning Styles Other Assessments You read to reflect and confirm to complete this section of My Plan. I have reflected on this section of My Plan and have confirmed that it is up to date. My Careers My Education My Scholarships & Financial Aid My Caution Plan My Caution Plan My Caution Plan My Careers My Catastion Plan Grade 10 OB/07/2014 My Achivities & Experiences My Assignments & Activities Showing Results for: Grade 11		My Assessments	Matchmaker & N	/ly Skills			
Learning Styles Cher Assessments Other Assessments You read to reflect and confirm to complete this section of My Plan. I have reflected on this section of My Plan and have confirmed that it is up to date. My Careers My Education My Scholarships & Financial Aid My Caution Plan Image: My Caution Plan Image: Grade 10 OB/07/2014 My Activities & Experiences My Assignments & Activities Showing Results for: Grade 11		Matchmaker & My Skills	Click on a result set label	to load those results into C	areer Matchmake	r.	
Image: My Education Your Saved Matchmaker Results Start New Matchmaker My Scholarships & Financial Aid My Education Plan Grade 10 OB/07/2014 OB/07/2014		Learning Styles	You need to reflect	and confirm to complete th			
My Education My Scholarships & Financial Aid My Scholarships & Financial Aid My Education Plan Grade 10 My Goals & Plans Grade 11 My Activities & Experiences My Assignments & Activities Showing Results for: Grade 11	8	My Careers					
 My Scholarships & Financial Ald My Education Plan Grade 10 08/07/2014 My Goals & Plans Grade 11 08/07/2014 My Activities & Experiences My Assignments & Activities Showing Results for: Grade 11 	\$	My Education	Your Saved Matchm	aker Results		+ Start Nev	w Matchmaker
Implementation Implementation Implementation Implementatio		My Scholarships & Financial Aid	Best Match Matchm	aker Label 🧷	Date Updated	My Skills	
My Activities & Experiences My Assignments & Activities Showing Results for: Grade 11 •		My Education Plan	Grade 1	0	08/07/2014	~	8
My Assignments & Activities Showing Results for: Grade 11 ▼	P	My Goals & Plans	 Grade 1 	1	08/07/2014	×	圇
	ď	My Activities & Experiences					
My Journal Matchmaker My Skills	i	My Assignments & Activities	Showing Results for	Grade 11 🔻			
		My Journal		Matchr	naker		My Skills
🗽 My Advisement Log Career Interest Rank Score	1 5	My Advisement Log	Career Interest Rank				Score

Reflect & Confirm Box

Share My Plan with Parents/Guardians – In this section, you can invite parents and guardians to view the work saved in your Plan by sending them an invitation and activation code to create a Parent Portal account. You can also read the comments that your parents or guardians have added to your Plan.

Share My Plan with Others – You can invite other individuals to view selected sections of your Plan. Use this option to share your Plan with college admissions offices, organizations offering scholarships, or potential employers. You can also see a log of all guest views of your Plan.

PRINT MY PLAN

The Print My Plan feature allows you to identify the specific sections of your Plan that you would like to print. A printer-friendly report including only these sections is then generated for printing. Use your browser's print feature to print the Plan.

Resume Builder

The Resume Builder is seamlessly linked with the My Plan tool. To access the Resume Builder, click on the **Build My Resume** link on the My Plan page.

To make it easy for you to quickly generate a resume, any information stored in your Plan that is useful for resume creation is automatically shared with the Resume Builder. The Resume Builder also includes some sections that are not available within the My Plan tool. These include:

Career Objectives – A free-text field for entering a career objective statement.

Additional Information – A free-text field for entering any additional information you would like to include in your resume.

Roshni My Plan	Assessments Careers Education Finance	sial Aid Employment	
ly Plan Build My Resume Share My I	Plan Print My Plan		
Build My Resume		My Progress 0 % 20 40 60 80 100 9	ू 83%
Getting Started To help create your resume, any information stored in your Plan that may be useful for resume creation is	Select Sections to Include	¢ form	at & Print
automatically shared with the Resume Builder.	Section	Options	
Edit Your Resume	✓ Career Objectives	Add to Resume	
Use the arrows to reveal content for the section headings to the right. If	✓ Education History	Add to Resume	ø
you choose to edit the content, the changes will occur, and be saved, in My Plan section and updated in your	✓ Work Experience	Add to Resume	1
resume.	✓ Volunteer Experience	Add to Resume	J.
	✓ Awards & Certificates	Add to Resume	P
	Extracurricular Activities	Add to Resume Include Comments	ø
	✓ Hobbies & Interests	Add to Resume Include Comments	P
	✓ Skills & Abilities	Add to Resume Include Comments	ø
	Additional Information	Add to Resume	

References – A place to enter contact details for all references.

Resume Builder

Once you have chosen which sections you would like to include in your resume and entered all of the information you want to include, you can format the document by clicking on the **Format & Print** button. You can choose a resume style and indicate the order these sections should appear in. After previewing your resume, you can print it or export it as a Word document, a web page, or a plain text file.



The Help section offers a variety of downloadable documents and activities designed to assist teachers and career advisors as they help students and career decision-makers utilize Career Cruising to its full potential. Click on the **Help** link to find resources such as:

User's Guides

• User's Guide for Career Cruising – A downloadable PDF version of the User's Guide.

Classroom Activities and Research Projects

- **Classroom Activities and Research Projects** There are a number of prepared classroom activities for use with Career Cruising, including a wide variety of lesson plans and worksheets designed to help students learn about the links between school subjects and career choices, and how to effectively analyze and use the information gathered from Career Cruising.
- **My Plan Classroom Activities** These activities help guide students as they learn to create My Plan accounts, resumes, and education plans, and use these tools to prepare for their career.
- **Green Careers Activity Package** Ideas to help you integrate "green" content into your career exploration activities. (Related links can be found under Additional Information & Resources.)
- Independent Research Projects These projects help users identify occupation interests and viable career paths using the assessment and exploration tools available within Career Cruising.

Handouts and Promotional Materials

- **Career Cruising's Features** An overview of Career Cruising's main features, organized in terms of the program's main components: Career Matchmaker, Explore Careers, Explore Education, and the My Plan tool. This summary helps users quickly get a feel for the program.
- **Guided Tour of Career Cruising** A brief walkthrough for new users interested in learning about Career Cruising's main tools and features.
- **Mini Posters** Promote the availability of Career Cruising at your site with these downloadable mini posters that feature screenshots and brief descriptions of each of the program's main components.
- For Parents: What is Career Cruising? This document introduces parents to Career Cruising. It includes a brief description of Career Cruising, a summary of the program's features, and instructions for logging in.
- **Career Cruising Access Cards Templates** Produce wallet-sized cards containing the essential information users need to log into Career Cruising at your site or from home.



Other Helpful Documents

Implementation Suggestions – This document provides practical suggestions to help ensure Career Cruising will be widely used at your site. There are two types of Implementation Suggestions documents: one with tips designed for using Career Cruising in a school setting, and one with tips for implementing the program in a career center setting.

- Career Cruising and the ASCA National Standards for Career Development This chart shows how Career Cruising can be used to meet the competencies and indicators of the American School Counselor Association's (ASCA) National Standards for Career Development.
- Using Career Cruising with Transitions Students This document shows how Career Cruising can be used to meet the National Alliance for Secondary Education and Transition's standards and the recommended transition services/activities identified in the Individuals with Disabilities Education Act.



Contact Us

Address

Career Cruising 1867 Yonge Street, Suite 1002 Toronto, Ontario M4S 1Y5 Canada

Phone

1-800-965-8541

Fax

416-463-0938

Email

info@xello.world

Web

www.careercruising.com

